

The analysis of used lubrication oils by inductively coupled plasma spectrometry for predictive maintenance

Matthew Cassap

ICP Applications Specialist, Thermo Scientific, Cambridge, UK

Analysis of used lubrication oil for metals is commonplace in many industries. The metals analysed fall into three categories: wear metals, contaminants and additive elements. The concentration of these metals and elements can then be interpreted to schedule maintenance of engines and machinery such as construction machinery and aeroplanes. The cost of unscheduled maintenance can be high, not only in materials and parts, but also in lost profits due to down time. Once the oil has been sampled, Inductively Coupled Plasma Optical Emission Spectroscopy (ICP-OES) analysis is a very useful tool for this application. The high temperature source allows for full dissociation of organo-metallic compounds and also has the ability to handle the complex organic matrix. This allows for the oil to be directly aspirated into the ICP after a simple dilution, negating the need for any time consuming sample preparation technique and enabling a fast turnaround time.

An emerging area for this type of analysis is in the motor sport industry, particularly for endurance races such as the Le Mans 24 Hour and the 24 Hour Motorcycle Endurance Championship. The results of samples taken during a pit stop can be used to predict which components of the engine will need to be replaced and when. This allows the competitive teams to reduce the number of stops and therefore spend more time on the track improving the racing time; it also has the added benefit of predicting



Figure 1. Left: Mobile ICP-OES instrument housed inside Racing Support vehicle; Right: Racing Support vehicle at Le Mans 24 hour race.

the premature failure of engine components.

A method that is commonly used by many commercial and contract laboratories is ASTM D5185,¹ which is suitable for the analysis of additive elements, wear metals and contaminants in used lubricating oils and selected elements in re-refined and virgin base oils. A total of 22 elements can be determined by this method and it is generally used as a rapid screening method to monitor the equipment condition and define when corrective action is needed. However, the metallic analytes must be oil soluble for accurate quantification. The quantification of insoluble particles such as small particles of metal dislodged from a mechanical part (greater than a few micrometres in size) is not possible when using this methodology and an additional digestion step would be required to enable quantitative analytical measurements.

The main factor that influences the use of ICP as an analytical tool during a motor sport event is the availability of an instrument at the racetrack location. Recent advances in ICP instrumentation such as significant reduction in size, and enhanced stability and robustness have meant that mobile laboratories equipped with ICPs are now able to support such events and offer the powerful capability for analysis of lubrication oils for predicative maintenance, see, for example, Figure 1.

Principle of method

A sample of lubrication oil is taken when the engine is running and the oil has reached normal operation temperature. This is undertaken to ensure that the oil is homogenous and the viscosity is reduced, allowing ease of sampling). An aliquot of a homogenised sample is diluted by weight with a suitable solvent (mixed xylenes or kerosene). Standards



are prepared in the same manner. The concentrations of metals within a sample are then determined by direct analysis by ICP spectroscopy. The data is then interpreted to schedule maintenance.

Instrumentation

An iCAP 6300 Radial ICP emission spectrometer (Thermo Scientific) was selected for this analytical application. The spectrometer employs a high resolution Echelle spectrometer with a charge injection device (CID) detector. The radial view plasma was selected because of its high matrix tolerance and reduced matrix interferences. The small footprint and the weight characteristics of the iCAP 6000 series spectrometer also make this instrumentation highly suitable for use in the mobile laboratory environment.

Method Reagents

Xylene (Fisher Scientific)

Conostan Base Oil S21 Conostan oil-based standard 900 mgkg⁻¹ (Ag, Al, B, Ba, Ca, Cd, Cr, Cu, Fe, Mg, Mn, Mo, Na, Ni, P, Pb, Si, Sn, Ti, V, Zn)

Conostan oil-based standard 5000mgkg⁻¹S

Conostan oil-based standard 5000 mgkg⁻¹ Y

Standard reference materials: Wear metals in lubricating oil SRM 1084a; Wear metals in lubricating oil SRM 1085b

Samples

Quartz 7000 oil (Total SA oil company) unused

Quartz 7000 oil (Total SA) 200 hours use

Quartz 7000 oil (Total SA) 400 hours use

Standard preparation

Prior to the stock standards being diluted, the stock solution was homogenised by placing the standard into an ultrasonic bath that was heated to 60°C. The yttrium (Y) oil-based standard was diluted (by weight) in mixed xylenes to give a final concentration of 10 mg kg^{-1} Y. This solution was used for all dilutions of standards.

Table 1. Parameters for analysis.

Parameter	Setting
Pump winding (tubing) sample	Orange/white viton
Pump winding (tubing) drain	White/white viton
Pump rate	40 rpm
Nebuliser pressure	0.08 Mpa
Centre tube	1 mm
RF power	1150W
Coolant gas flow	12Lmin ⁻¹
Auxiliary gas flow	1.5 Lmin ⁻¹

Yttrium was used as an internal standard for all elements with the exception of sulphur, as the Y oil-based standard also contained sulphur. Once the

Table 2. Results of the analysis.

	New oil	Intermediate oil	Old oil	NIST SRM 1084a
	$(mg kg^{-1})$	(mgkg ⁻¹)	$(mgkg^{-1})$	$(mgkg^{-1})$
Ag 338.389 nm	0.76	0.87	0.94	99.2
Al 308.215 nm	0.09	0.05	0.05	100.6
B 208.959 nm	2.14	1.63	2.46	NA
Ba 223.527nm	ND	0.46	0.82	NA
Ca 184.006 nm	1103	2293	3014	NA
Cd 214.438 nm	0.15	0.17	0.27	NA
Cr 267.716 nm	0.12	1.15	2.54	97.5
Cu 324.754nm	0.58	2.03	3.49	101.0
Fe 238.204nm	2.76	23.2	30.8	101.3
Mg 279.553 nm	870.8	631.2	323.4	108.9
Mn 293.930 nm	0.21	0.63	0.89	NA
Mo 281.615 nm	ND	0.16	0.38	99.5
Na 589.592nm	5.71	5.20	3.71	NA
Ni 231.604nm	0.73	0.59	0.48	98.1
P 178.284nm	972.4	1045	984.1	NA
Pb 220.353 nm	16.0	12.1	8.0	97.1
S 180.731 nm	5731	5776	5134	NA
Si 212.412nm	7.15	10.3	10.8	100.9
Sn 283.999 nm	7.70	4.58	2.53	98.8
Ti 334.941 nm	0.40	0.48	0.51	100.1
V 309.311 nm	2.20	1.46	0.70	99.2
Zn 213.856 nm	1038	1143	1106	NA

ND, not detected; NA, not available

18 SPECTROSCOPYEUROPE

standards had been diluted, base oil

was added to the solutions to ensure

the final solutions contained 10% oil.

A blank was prepared by diluting the

base oil in the dilution solvent ten fold. Separate standards were prepared from

blank xylene as both the yttrium and

A check standard was prepared from a

second source (NIST 1084a) in the same

manner as the standards. All samples

were diluted ten-fold by weight with the

Samples were homogenised in a heated

ultrasonic bath in the same manner as

the stock standard solutions. The samples

were then diluted by a factor of ten on a

weight basis with xylene containing the

10 mg kg⁻¹ yttrium internal standard.

diluent solution.

Sample preparation

the S21 standards contained sulphur.

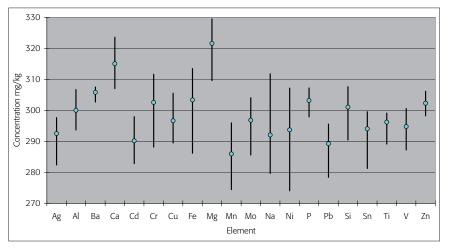


Figure 2. The mean and variation of the nine check standards (NIST 1085b).

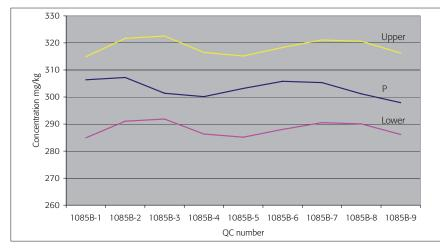


Figure 3. The control Chart for Phosphorous 178.284 nm.

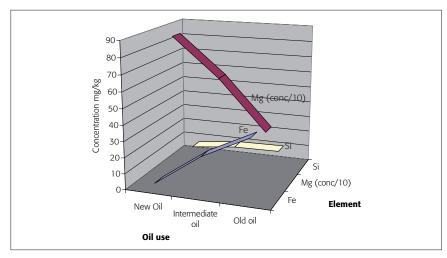


Figure 4. The elemental composition of the oil tested vs time.

Instrument preparation

The ICP peristaltic pump was fitted with $\ensuremath{\mathsf{Viton}}^{\ensuremath{\$}}$ pump tubing to introduce the

sample and remove waste from the spray chamber. A v-groove nebuliser was used in conjunction with a baffled



spray chamber. This combination was used as it reduces the overall amount of solvent reaching the plasma and is efficient at removing large particulates from the sample aerosol, which would result in a low recovery. The plasma was ignited, appropriate parameters set (Table 1) and xylene was aspirated for a period of 20 min prior to analysis. The ASTM D5185 method calls for wavelength profiling to be carried out prior to analysis. However, this setup step can be avoided in practise when using the iCAP 6000 series instrumentation due to its enhanced stability and intelligent auto optimisation design features.

Method development

Wavelengths were selected that were most likely to be free from interferences in this matrix, taking into account the elements being analysed as well as the emissions that are likely to arise from the matrix, such as molecular carbon emissions in the viable region. Once each of the samples and standards were run, the sub-array plots were examined and any changes were made to correct for interferences. From the results obtained it was found that no mathematical correction factors were required (based on the recoveries of the second source standard).

Analysis


The instrument was calibrated and then two second source standards were run (NIST SRM 1084a Wear metals in Oil, 100 mg kg⁻¹ and SRM 1085b Wear metals in Oil, 300 mg kg⁻¹). The values of these are required to be within 5% of the certified values for analysis to continue. The samples of used lubrication oil were then run and the second source (NIST 1085b) was then run again to confirm the analytical result and confirm the absence of instrument drift.

Results

Over the total analysis, nine check standards were analysed and all data was confirmed to meet the requirements of the method. The mean values of the check standards, along with high/low results, can be seen in Figure 2. An example quality control



Image courtesy Shell Motorsport



(QC) chart for P (Figure 3, blue plot) shows the variation of the results over time and the 10% limits set by the method.

The results of the sample analysis can be seen in Table 2. Figure 4 shows that as the oil is used in an engine, the elemental composition changes. In this case, the concentration of iron has increased, which indicates possible wear of a number of components such as piston rings, ball/roller bearings or gears, this will allow members of the racing team to change these components at a pit stop thereby preventing them failing on the track. The concentration of magnesium has also decreased, which shows that the additive components are being consumed and oil additive can be then added at the appropriate concentration. However, the silicon concentration has remained constant throughout that would indicate that the oil filter is still intact.

Conclusions

ICP spectrometric analysis is shown to be very capable of meeting the demanding requirements for the analysis of used lubrication oils for predictive maintenance applications. The high matrix tolerance of the dedicated radial system is shown to be ideal for analysing challenging oil sample matrices. The size, robustness, speed and sensitivity of the ICP instrumentation used ensure its ability to achieve accurate and high speed analyses in the mobile laboratory environment.

References

1. ASTM International, ASTM D5185– 05: Standard Test Method for Determination of Additive Elements, Wear Metals, and Contaminants in Used Lubricating Oils and Determination of Selected Elements in Base Oils by Inductively Coupled Plasma Atomic Emission Spectrometry (ICP-AES).



Are you bursting with ideas for mass spectrometry? Do you want to put these ideas into practice to support innovations at one of the world's leading pharmaceutical companies at the cutting edge of research?



Working for a healthier world™

Mass Spectrometrist

One of the largest research-based pharmaceutical companies in the world we need an experienced Mass Spectrometrist to bring new ideas and bold thinking to our Structural and Separation Science team and help influence the whole way we do things.

With our pharmaceutical innovations developing at a rapid pace, we now need to expand our Mass Spectroscopy team and move it to an even higher level of science and innovation.

This will have a major impact on our analysis of a wide range of different compounds touching many areas of drug research, particularly biotherapeutics and oligonucleopeptides. You will therefore play a crucial role in the development of expertise in these new areas as the demand for new products grows.

You will have a proven track record of Mass Spectroscopy structure elucidation and data interpretation across small molecule and biological compounds with significant experience with mass spectrometry equipment.

To take the first step towards seeing your ideas in action, please go to www.pfizer.co.uk quoting requisition number 076533.

We're proud to be an equal opportunity employer and welcome applications from people with different experiences, backgrounds and ethnic origins.